Clarke & Severn Electronics Ph +612 94821944 Email sales@ clarke.com.au www.clarke.com.au webshop: www.cseonline.com.au

SPECTRAN V5 Handheld (9kHz to 20GHz)

Handheld real-time spectrum analyzer, with unlimited recording and super fast sweep



Simultaneous Measurement of 4 Bands

Real-time bandwidth of up to 175MHz

Compact, Lightweight Handheld Analyzer



Highlights

- World's first and only handheld real-time spectrum analyzer
- ✓ Scans 20GHz in less than 20mS (1000GHz / sec.)
- Real-time capture bandwidth up to 175MHz
- POI below 1QS
- Unlimited recording time
- ✔ Wide measuring range up to 20GHz
- ✓ Sample rate / second: > 5 million
- ✓ 500 MSPS (14 Bit Dual 256MSPS I/Q)
- Real-time I/Q streaming via USB
- High resolution touch screen
- Extremely compact and lightweight
- Memory expansion via MicroSD Slot
- Including the "RTSA Suite Pro" spectrum analysis software
- Made in Germany



Gewerbegebiet Aaronia AG II , DE-54597 Strickscheid Tel.: +49(0)6556-9019-355 Fax: +49(0)6556-93034 www.aaronia.com E-Mail: mail@aaronia.de



Introduction

Fast, compact and powerful

Aaronia presents the SPECTRAN V5, a Handheld Real-Time Spectrum Anaylzer designed to capture even shortest signal transmissions. It's scanning speed and recording time are without competition. The Analyzer scans 20GHz in less than 20mS making it world's fastest handheld spectrum analyzer.

Perfect for any RF-Problem

With this spectrum analyzer you can master any challenge. Whether it is for spectrum monitoring, RF and microwave measurements, Interference hunting, EMC testing or Wi-Fi and wireless network measurements, the SPECTRAN V5 is the ideal Spectrum Analyzer for making reliable and fast measurements.

Compact and Lightweight

A weight of just 850g predestines the V5 for measurements in the field yet it can also be used in the lab. The included PC analysis software RTSA Suite transforms the V5 into a fully-featured benchtop spectrum analyzer (see page 4). Available in 4 different versions (see page 7) the V5 offers a solution for almost every application.

Made in Germany

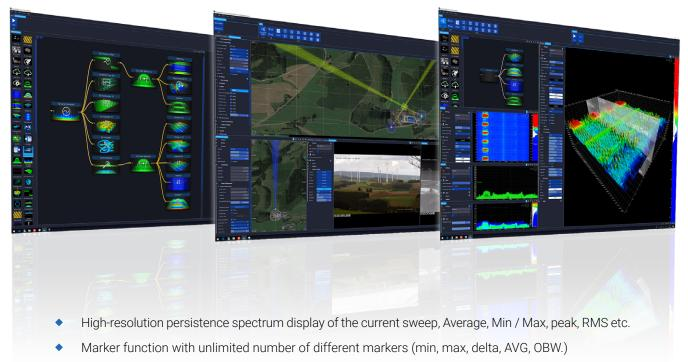
Like all devices of the SPECTRAN series, the SPEC-TRAN V5 Handheld spectrum analyzer is developed and assembled in Germany, guaranteeing the highest quality standard.



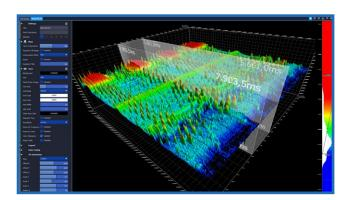
RTSA Suite Pro

The world's fastest real-time analyzer software.

Aaronia's "RTSA Suite Pro" is an extremely powerful and flexible software, with an intuitive and highly customizable user interface. The node-based software allows the user to identify, capture, demodulate and track any signal, and offers a multitude of ways to graphically display the signal detection.



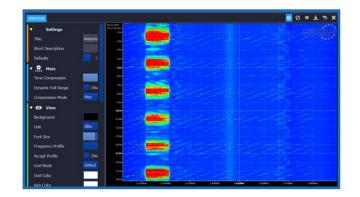
Intuitive drag and drop zoom, shortkeys etc.



3D View and Histogramm View

- The V5 Handheld offers several views (Spectrum, 3D Waterfall, Histogram and more)
- The different views are fully customizable and can be easily arranged with the drag-and-drop system

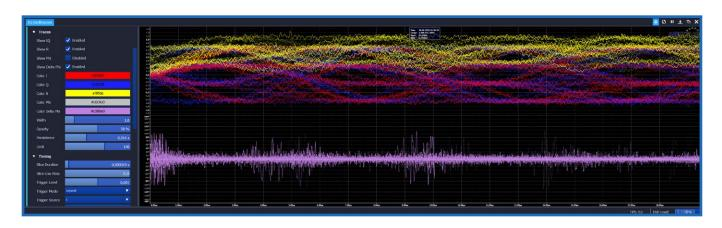
Waterfall View



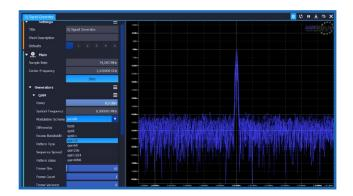
 Spectrogram / Waterfall View for the identification of frequency hops, measurements of pulse rate, analysis of time variant spectra and the tuning of a VCO

RTSA Suite Pro

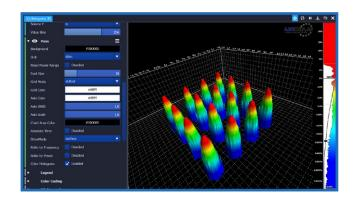
IQ Oscilloscope



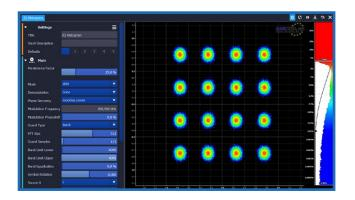
IQ Signal Generator



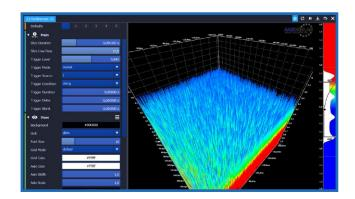
IQ Histogram 3D



IQ Histogram



IQ Oscilloscope 3D



SPECTRAN V5 Handheld

The Aaronia SPECTRAN V5 impresses with the combination of Real-Time spectrum analysis by means of a shifted poly-phase-filter used together with a patented measurement process with modulated local oscillator.

Benefits include:

- Small and compact design and construction (significantly fewer and much smaller components are required)
- Implementation of cost-effective hardware for a reasonable price (only "standardized" RF-components are needed)
- Extremely low noise signal processing up to -170dBm/Hz (achieved by eliminating noisy components in the RF path)
- Analysis of even highest frequencies up to 20GHz (achieved by the elimination of upper lying LO)

µS ultra fast DDS sweep

The SPECTRAN V5 also offers a "classical" spectrum analyzer mode by means of μS ultra fast DDS sweep:

In addition to LO-modulation the V5 has a DDS-synthesizer available with up to 800 MSPS I/Q for extremely fast frequency hops of the local oscillator. This technology allows sophisticated measuring programmes over the full frequency range up to 20GHz.

The SPECTRAN V5 with its accelerated sweep rate is much faster than currently available sweep spectrum analysers.

Polyphase filter

The Aaronia SPECTRAN V5 is setting new standards in filtering process technology. Where typical Real-Rime Analysers are based on Fourier analysis, the V5 uses a patented receiving method with two staggered combs which are produced by a polyphase filter.

In contrast to the ordinary Fourier analysis, the polyphase filter covers more than one interval of sampling points, based on the number of frequency points. Thereby any filter curve (e.g. real Gauss-filter) can be realised without limitation of the slope due to the predetermined interval. To avoid gaps in the frequency-time-diagram, two spatially and temporary staggered filter combs are used for analysis. This SPECTRAN V5 break-though technology will not miss even the smallest signal detail in the investigated frequency band.



Technology

Analyzer Hardware

The signal processing is realised by FPGA, which also includes a vector processor for statistic analysis and demodulation. Together with the powerful Dual Core Blackfin DSP-CPU and the 800x480 pixel high-resolution colour display and touch screen, the possibilities for analysing even the most complex signals are limitless.

Within the analogue process, the signal is sampled by a real 14Bit A/D converter with up to 500MSPS (250 MSPS I/Q) data rate. This process always ensures a big dynamic range of 80dB and a high quality of analysis.

Multiple Ways to Control

The SPECTRAN V5 can by controlled either by the unit's touch screen, by a multifunctional jog-dial, via custom-hotkeys or real-time remote control via USB.

Optionally available is a GPS-Logger, which stores the exact location of the measurement and allows complex measurement runs as well. The GPS-Logger, together with the integrated data logger, enable a complete gap-free recording of field measurements including an automatic heatmap-generation (e.g. on Google-Maps). Thus, the user's documentation of EMC measurements or the visualisation of network coverage of GSM, WLAN etc. will be remarkably easy to generate.



Real-Time Streaming

The Real-Time Streaming function is another special feature of the SPECTRAN V5. Contrary to existing Real-Time Spectrum Analysers, which do not allow uninterrupted data logging, the V5 can stream data continuously and save them gap-free and without any time limit on PC e.g. via high-speed USB-interface.

The real-time streaming offers a variety of new applications that were previously inconceivable, like recording and repeated playing of any signal or a subsequent, complete decoding of complete recorded digital signals like GSM, TETRA, etc.

Large Battery Capacity

The SPECTRAN V5 has an integrated 8,000mAh lithium polymer battery (LiPo) for 2 hours of runtime, plus there is a 20,000mAh external power pack available to provide 4 hours of runtime.

A variety of more advanced software-evaluation and analysis-options are currently under development and these will be available for retrofit when requested (e.g. GSM decoder).

Technology

Scope of delivery

The SPECTRAN V5 Handheld comes with an extensive scope of delivery, depending on the special needs of users, the delivery can be extended to various additional products (see "Accessories" on Page 9).

- SPECTRAN V5 Handheld incl. Option 020 (internal 20dB preamp)
- OmniLOG 70600 antenna (700MHz to 6GHz)
- Water- & shock-proof transport case
- Spectrum Analysis Software "RTSA Suite Pro" and "MCS" (on USB stick)
- Rechargeable 8000mAh battery (installed, external power pack available as option)
- Battery charger / power supply
- English manual (on CD)

Solutions for every application

The SPECTRAN V5 series is available in different versions, each specially equipped for a specific application. Besides the handheld version, Aaronia offers the USB (X & OEM) series, remote-controled analyzers (19" RSA and Outdoor-Box) and military grade Countersurveillance Receivers (XFR V5 PRO).

Interfaces

- 50 Ohm RF input
- Audio Output
- USB Slave
- USB Master
- Micro SD
- Power

Options

Optional modifications to the V5 Handheld:

Option 002: 5ppb (0,005ppm) OCXO Timebase This highly precise OCXO timebase, which has been especially developed for the SPECTRAN®, offers significantly reduced phase noise (jitter). This will allow the use of far narrower filters, which will in turn vastly enhance sensitivity. To fully exploit the maximum sensitivity this option is indispensable! Furthermore, the OCXO timebase allows far more accurate frequency measurement and display.

Option 160: Expands the real-time Bandwidth from 88MHz to 160 or 175MHz.



Analyzer Specifications

Frequency Range94Hz to 26Hz94Hz to 160Hz94Hz to 20GHzReal-Time BandwidthMin. Event DurationMax. Power at RF inputBigheyd Average Noise Level (internal pre-amp on)Displeyd Average Noise Level (internal pre-amp on)Amplitude accuracy (typ.)Amplitude accuracy (typ.)Frequency reference accuracyBill (type Control bandwidth)Prequency reference accuracyMW (video bandwidth)GendraftMediation bandwidth)Prequency reference accuracyMW (video bandwidth)GendraftMesurement UnitsGendraftAnderAuszerAug<	Specifications	V5 80120	V5 80160	V5 80200
Min. Event DurationAlso, Power at PF inputMax. Power at PF input	Frequency Range	9kHz to 12GHz	9kHz to 16GHz	9kHz to 20GHz
Max. Power at RF input+20dBm (+33dBm*)Displayed Average Noise Level (internal pre-amp on)1yp. 150dBm/HzDisplayed Average Noise Level (with external pre-amp)max. 170dBm/HzAmplitude accuracy (typ.)(max. 170dBm/Hz)Amplitude accuracy (typ.)0.500 m (SMA connector)Frequency reference accuracy0.50pm (optional 5ppb with Option 002)Frequency reference accuracy0.50pm (optional 5ppb with Option 002)RBW (resolution bandwidth)1Hz to 3MHzVBW (video bandwidth)0.61pm (dBm, dBµV, Vm, Arm, Wm², dBµV/m, Wcm²PendoulatorAM, FMNeasurement Units0.61pm (dBm, dBµV, Vm, Arm, Wm², dBµV/m, Wcm²PetectorACT, AVG, MAX, MINReference range200dBm to 100dBmADCSupport via external CPS LoggerPFGACondy Frequency DataSpP0.01 °C to +40 °CFremperature Range (Operation)0.02 °C to +60 °CPinensions2.20 °C to +60 °CPinensionsACL Nuy: 100-240V; Sp-60Hz - DC Jutyu: 5, Sh Smax.Power SupplyACL Inpu: 100-240V; Sp-60Hz - DC Jutyu: 5, Sh Smax.Power SupplyACL Inpu: 100-240V; Sp-60Hz - DC Jutyu: 5, Sh Smax.Power SupplyACL Inpu: 100-240V; Sp-60Hz - DC Jutyu: 5, Sh Smax.Power SupplyACL Inpu: 100-240V; Sp-60Hz - DC Jutyu: 5, Sh Smax.Power SupplyACL Inpu: 100-240V; Sp-60Hz - DC Jutyu: 5, Sh Smax.Power SupplyACL Inpu: 100-240V; Sp-60Hz - DC Jutyu: 5, Sh Smax.Power SupplyACL Inpu: 100-240V; Sp-60Hz - DC Jutyu: 5, Sh Smax.Power SupplyACL Inpu: 100-24	Real-Time Bandwidth	88MHz (Optional: 160/175MHz)		
Ibiplayed Average Noise Level (infermal pre-amp on)typ150dBm/HzDisplayed Average Noise Level (with external pre-amp)max170dBm/HzAmplitude accuracy (typ.)(http://f.5dBAmplitude accuracy (typ.)S0 Ohm (SMA-connector)Frequency reference accuracy0,5ppm (optional 5pb with Option 002)Frequency reference accuracy0,5ppm (optional 5pb with Option 002)RBW (video bandwidth)1Hz to 3MHzVBW (video bandwidth)0BenodulatorAM, FMNeasurement Units0Act, AVG, MAX, MINPeterore range200dBm / dBm, dBµV, V/m, A/m, W/m², dBµV/m, W/cm²Preference range200dBm / dSGB steps)ADCGADS300MSPS 148itGPS0Frequency DataFrequency Bange (operation)0 C to +40 °CFremerature Range (operation)200'C to +60 °CFremerature Range (operation)200'C to +60 °CFremerature Range (operation)ACI App. 200'C to +60 °CFremerature Range (operation)ACI Input: 100-240V, SD-60Hz - DC Output: SO, SD max.Power SupplyACI Input: 100-240V, SD-60Hz - DC Output: SO, SD max.Power SupplyACI Input: 100-240V, SD-60Hz - DC Output: SO, SD max.Power ConsumptionCounty of OriginGermany	Min. Event Duration	<1µS		
(Internal pre-amp on)(I)P-1500BII/PT2Displexed Average Noise Level (with external pre-amp)max. 170dBm/HzAmplitude accuracy (typ.)(I) Typ. +/ 1.5dBAmplitude accuracy (typ.)(I) Typ. +/ 1.5dBFrequency reference accuracy(I) SD Dhm (SMA-connector)Frequency reference accuracy(I) SD Dhm (SMA-connector)Frequency reference accuracy(I) SD Dhm (SMA-connector)RBW (resolution bandwidth)(I) Thz to 3MHzVBW (video bandwidth)(I) Thz to 3MHzDemodulator(I) Thz to 3MHzNeasurement Units(I) Thz to 3MHzDetector(I) Thz to 3MHzFreence range(I) Thz to 3MHzReference range(I) Thz to 3MHzADC(I) Thz to 3MHzSupport via external GPS LoggerFPGA(I) This SUP	Max. Power at RF input	+20dBm (+33dBm*)		
(with external pre-amp)(HER.***/FUGBIN/P2Amplitude accuracy (typ.)typ. +/- 1,5dBFF input50 Ohm (SMA-connector)Frequency reference accuracy0,5ppm (optional 5ppb with Option 002)RBW (resolution bandwidth)11/1z to 3MHzVBW (video bandwidth)11/1z to 3MHzDemodulatorAM, FMMeasurement UnitsdBm, dBµ/, V/m, A/m, W/m³, dBµ/Vm, W/cm³Detector45dB (0,5dB steps)TracesACT, AVG, MAX, MINReference range1/Q. Power/Frequency DataADCSupport via external GPS LoggerFPGA240K ECP3DsP0°C to +40°CFrequenture Range (Operation)0°C to +40°CPower SupplyAC Input: 100-240V, 500 Hz. SoU, 50, 5A max.Power SupplyAC Input: 100-240V, 500 Hz. SoU, 50, 5A max.Power Consumption325VPower ConsumptionContry of Origin		typ150dBm/Hz		
FF Input50 Ohm (SMA-connector)Frequency reference accuracy0,5ppm (optional 5ppb with Option 002)RBW (resolution bandwidth)THz to 3MHzVBW (video bandwidth)1Hz to 3MHzDemodulatorGMeasurement UnitsGMB/M, dBµ/, V/m, A/m, W/m², dBµ/J/m, W/cm²Detector45dB (0,5dB steps)TracesCACT, AVG, MAX, MINMeasurement modes1/Q. Power/Frequency DataADCSUDDATY (and CACT)PFGAGSPSGDSPGImmerature Range (Operation)CC to +40 °CDimensions205 x 85 x 29mmFower SupplyAC Input: 100-240V, 50-61Z + 50, 5A max.Power SupplyAC Input: 100-240V, 50-61Z + 50, 5A max.Fower ConsumptionGGounty of OriginGermany		max170dBm/Hz		
Frequency reference accuracy0,5ppm (optional 5ppb with Option 002)RBW (resolution bandwidth)1Hz to 3MHzVBW (video bandwidth)1Hz to 3MHzDemodulatorGMeasurement UnitsGBm, dBµV, V/m, A/m, W/m², dBµV/m, W/cm²Detector45dB (0,5dB steps)TracesACT, AVG, MAX, MINReference range1/Q. Power/Frequency DataADCSupport via external GPS LoggerFPGASupport via external GPS LoggerFPGA0.°C to +40 °CTemperature Range (Operation)0.°C to +60 °CDimensions255 x 85 x 29mmWeightAC Input: 100-240V, 50-60Hz - DC Output: 5, 6V, 5A max.Power Consumption<35W	Amplitude accuracy (typ.)	typ. +/- 1,5dB		
RBW (resolution bandwidth) IHz to 3MHz VBW (video bandwidth) IHz to 3MHz VBW (video bandwidth) IHz to 3MHz Demodulator AM, FM Measurement Units IBM, dBµV, V/m, A/m, W/m³, dBµV/m, W/cm³ Detector IBM, dBµV, V/m, A/m, W/m³, dBµV/m, W/cm³ Detector IBM, dBµV, V/m, A/m, W/m³, dBµV/m, W/cm³ Traces IBM, dBµV, V/m, A/m, W/m³, dBµV/m, W/cm³ Reference range IBM, dBµV, V/m, A/m, W/m³, dBµV/m, W/cm³ Measurement modes IBM, dBµV, V/m, A/m, W/m³, dBµV/m, W/cm³ Measurement modes ISMACT, AVG, MAX, MIN Reference range IBM, dBµV, V/m, V/m, V/m, V/m, V/m, V/m, V/m, V/	RF Input	50 Ohm (SMA-connector)		
VBW (video bandwidth)IHz to 3MHzDemodulatorAM, FMMeasurement UnitsdBm, dBµV, V/m, A/m, W/m², dBµV/m, W/cm²Detector45dB (0,5dB steps)TracesCACT, AVG, MAX, MINReference range-200dBm to 100dBmMeasurement modesI/Q, Power/Frequency DataADCSupport via external GPS LoggerFPGACOMMHZDSPO°C to +40 °CTemperature Range (Operation)O°C to +40 °CDimensions-20 °C to +60 °CDimensionsAC Input: 100-240V, 50-60Hz - DC Output: 5, 6V, 5A max.Power Consumption<35W	Frequency reference accuracy	0,5ppm (optional 5ppb with Option 002)		
DemodulatorAM, FMMeasurement UnitsdBm, dBµV, V/m, A/m, W/m², dBµV/m, W/cm²DetectorGBm, dBµV, V/m, A/m, W/m², dBµV/m, W/cm²Detector45dB (0,5dB steps)TracesACT, AVG, MAX, MINReference rangeGOUBM to 100dBmMeasurement modesI/Q, Power/Frequency DataADCS00MSPS 14BitGPSSUpport via external GPS LoggerFPGAGOUMHZDSPGOUMHZTemperature Range (Operation)GC to +40 °CDimensionsGOUS 55 x 85 x 29mmWeightAC Input: 100-240V, 50-6Hz - DC Output: 5, 6V, 5A max.Power SupplyAC Input: 100-240V, 50-6Hz - DC Output: 5, 6V, 5A max.Power ConsumptionGTMentor MarkGErmany	RBW (resolution bandwidth)	1Hz to 3MHz		
NameMeasurement UnitsdBm, dBµV, V/m, A/m, W/m², dBµV/m, W/cm²DetectordBm, dBµV, V/m, A/m, W/m², dBµV/m, W/cm²PracesACT, AVG, MAX, MINReference rangePredeter and and antipation of the second antipation of the se	VBW (video bandwidth)	1Hz to 3MHz		
Detector45dB (0,5dB steps)TracesACT, AVG, MAX, MINReference range-200dBm to 100dBmMeasurement modes//Q. Power/Frequency DataADCS00MSPS 14BitGPSSupport via external GPS LoggerFPGA240K ECP3DSP0°C to +40°CTemperature Range (Operation)0°C to +40°CDimensions350gPower SupplyAC Input: 100-240V, 50-60Hz - DC Output: 5,6V, 5A max.Power Consumption<35W	Demodulator	AM, FM		
TracesACT, AVG, MAX, MINReference range-200dBm to 100dBmMeasurement modesI/Q, Power/Frequency DataADCS00MSPS 14BitGPSSupport via external GPS LoggerFPGA240K ECP3DSP600MHzTemperature Range (Operation)0°C to +40°CDimensions255 x 85 x 29mmWeight850gPower SupplyAC Input: 100-240V, 50-60Hz - DC Output: 5,6V, 5A max.Power Consumption-35WCountry of OriginGermany	Measurement Units	dBm, dBµV, V/m, A/m, W/m², dBµV/m, W/cm²		
Reference range-200dBm to 100dBmMeasurement modesI/Q. Power/Frequency DataADCS00MSPS 14BitGPSSupport via external GPS LoggerFPGA240K ECP3DSPGOMHZTemperature Range (Operation)0°C to +40°CDimensions-20°C to +60°CWeightBPower SoupplyAC Input: 100-240V, 50-GHZ - DC Output: 5,6V, 5A max.Power Consumption<35W	Detector	45dB (0,5dB steps)		
Neasurement modesI/Q. Power/Frequency DataADCI/Q. Power/Frequency DataADCSUpport via external GPS LoggerGPS240K ECP3FPGA600MHzDSP0°C to +40°CTemperature Range (Operation)0°C to +60°CDimensions255 x 85 x 29mmWeightAC Input: 100-240V, 50-60Hz - DC Output: 5, 6V, 5A max.Power SupplyAC Input: 100-240V, 50-60Hz - DC Output: 5, 6V, 5A max.Power OriginGermany	Traces	ACT, AVG, MAX, MIN		
ADCGNGPSSupport via external GPS LoggerFPGA240K ECP3DSP600MHzTemperature Range (Operation)0°C to +40°CTemperature Range (Storage)0°C to 20°C to +60°CDimensions600MHzWeight850gPower SupplyAC Input: 100-240V, 50-60Hz - DC Output: 5,6V, 5A max.Power Consumption-35WCountry of OriginGermany	Reference range	-200dBm to 100dBm		
GPSSupport via external GPS LoggerFPGA240K ECP3DSP600MHzTemperature Range (Operation)0°C to +40°CTemperature Range (Storage)-20°C to +60°CDimensions255 x 85 x 29mmWeight850gPower SupplyAC Input: 100-240V, 50-60Hz - DC Output: 5,6V, 5A max.Power Consumption<35W	Measurement modes	I/Q, Power/Frequency Data		
FPGA 240K ECP3 DSP 600MHz Temperature Range (Operation) 0°C to +40°C Temperature Range (Storage) -20°C to +60°C Dimensions 255 x 85 x 29mm Weight AC Input: 100-240V, 50-60Hz - DC Output: 5,6V, 5A max. Power Supply -AC Input: 100-240V, 50-60Hz - DC Output: 5,6V, 5A max. Power Consumption -35W Country of Origin Germany	ADC	500MSPS 14Bit		
DSP600MHzTemperature Range (Operation)0°C to +40 °CTemperature Range (Storage)-20 °C to +60 °CDimensions-20 °C to +60 °CWeight6000000000000000000000000000000000000	GPS	Support via external GPS Logger		
Temperature Range (Operation) 0°C to +40°C Temperature Range (Storage) -20°C to +60°C Dimensions 255 x 85 x 29mm Weight 850g Power Supply AC Input: 100-240V, 50-60Hz - DC Output: 5,6V, 5A max. Power Consumption <35W	FPGA	240K ECP3		
Temperature Range (Storage)-20 °C to +60 °CDimensions255 x 85 x 29mmWeight850gPower SupplyAC Input: 100-240V, 50-60Hz - DC Output: 5,6V, 5A max.Power Consumption<35WCountry of OriginGermany	DSP	600MHz		
Dimensions255 x 85 x 29mmWeight850gPower SupplyAC Input: 100-240V, 50-60Hz - DC Output: 5,6V, 5A max.Power Consumption<35WCountry of OriginGermany	Temperature Range (Operation)	0 °C to +40 °C		
Weight850gPower SupplyAC Input: 100-240V, 50-60Hz - DC Output: 5,6V, 5A max.Power Consumption<35WCountry of OriginGermany	Temperature Range (Storage)	-20 °C to +60 °C		
Power Supply AC Input: 100-240V, 50-60Hz - DC Output: 5,6V, 5A max. Power Consumption <35W	Dimensions	255 x 85 x 29mm		
Power Consumption<35WCountry of OriginGermany	Weight	850g		
Country of Origin Germany	Power Supply	AC Input: 100-240V, 50-60Hz - DC Output: 5,6V, 5A max.		
	Power Consumption	<35W		
Recommended Calibration Interval 2 years	Country of Origin		Germany	
	Recommended Calibration Interval	2 years		

Accessories

Docking Station

High quality docking station with integrated connectors. Transforms the V5 into a benchtop analyzer.



HyperLOG Antennas

Directional, Ultra Broadband Antennas with extremely wide frequency range from 380MHz to 35GHz. High and constant gain of typ. 5dBi (active up to 45dBi).



MDF Antennas (9kHz - 400MHz)

Magnetic Tracking Antennas for the low frequency range of the Analyzer. Covers 9kHz to 400MHz. Active and Passive Antennas with high sensitivity.



50000mAh Power Pack

External Power Pack with 50000mAh capacity. Extends the battery run-time up to 8-10 hours. Strongly recommended for outdoor operation.



External Pre-Amplifier

External Battery-Powered Preamplifier with full range of 1Hz to 30GHz & up to 40dB gain. Perfect to reach extremely high sensitivity up to -170dBm/Hz.



IsoLOG 3D Mobile (9kHz - 6GHz)

Very light and small isotropic antenna which is compatible to any spectrum analyzer.



GPS Logger

GPS Logger with 6 sensors (GPS, gyro, 3D-tilt, digital compass, altitude and accelerometer). Directly compatible to the V5 Handheld.



Near field probe set (DC to 9GHz)

Passive or active Near-Field Probeset PBS1 or PBS2. Consisting of 5 Probes (4xH-Field, 1xE-Field), 40dB Preamplifier (only PBS2). Perfect for EMC near field tests.



1m / 5m / 10m SMA-Cable

High quality SMA cable for connecting any HyperLOG or MDF Antenna with the Analyzer. Available as 1m, 5m and 10m Cable. All versions: SMA plug (male) / SMA plug (male).



References

Cross-Section of Aaronia Clients



Government, Military, Aeronautic, Astronautic

- NATO, Belgium
- Department of Defense, USA
- Department of Defense, Australia
- Airbus, Germany
- Boeing, USA
- Bundeswehr, Germany
- NASA, USA
- Lockheed Martin, USA
- Lufthansa, Germany
- DLR,Germany
- · Eurocontrol, Belgium
- EADS, Germany
- DEA, USA
- FBI, USA
- BKA, Germany
- Federal Police, Germany
- · Ministry of Defense, Netherlands

Research/Development, Science and Universities

- MIT Physics Department, USA
- California State University, USA
- Indonesien Institute of Sience, Indonesia
- Los Alamos National Labratory, USA
- University of Bahrain, Bahrain
- University of Florida, USA
- University of Victoria, Canada
- University of Newcastle, United Kingdom
- University of Durham, United Kingdom
- University Strasbourg, France
- University of Sydney, Australia
- University of Athen, Greece
- University of Munich, Germany
- Technical University of Hamburg, Germany
- Max-Planck Inst. for Radio Astronomy, Germany
- Max-Planck-Inst. for Nuclear Physics, Germany
- Research Centre Karlsruhe, Germany

Industry

- APPLE, USA
- IBM, Switzerland
- Intel, Germany
- Shell Oil Company, USA
- ATI, USA
- Microsoft, USA
- Motorola, Brazil
- Audi, Germany
- BMW, Germany
- · Daimler, Germany
- Volkswagen, Germany
- BASF, Germany
- · Siemens AG, Germany
- Rohde & Schwarz, Germany
- Infineon, Austria
- · Philips, Germany
- ThyssenKrupp, Germany
- EnBW, Germany
- CNN, USA
- Duracell, USA
- German Telekom, Germany
- Bank of Canada, Canada
- NBC News, USA
- Sony, Germany
- Anritsu, Germany
- Hewlett Packard, Germany
- Robert Bosch, Germany
- Mercedes Benz, Austria
- Osram, Germany
- DEKRA, Germany
- AMD, Germany
- Keysight, China
- Infineon Technologies, Germany
- Philips Semiconductors, Germany
- Hyundai Europe, Germany
- VIAVI, Korea
- Wilkinson Sword, Germany
- · IBM Deutschland, Germany
- Nokia-Siemens Networks, Germany



Aaronia AG, Gewerbegebiet Aaronia AG II (Dorfstraße 10a), DE-54597 Strickscheid, Germany Phone: +49(0)6556-9019-355 | Fax: +49(0)6556-93034 Email: mail@aaronia.de | URL: www.aaronia.com

09.07.2018, Revision 1.5